



2018-19 At-A-Glance Report



Human Services Research Institute NASE DI State Directors of Developmental Disabilities Services

What is National Core Indicators (NCI)?

Since 1997, state developmental disability service systems have used the National Core Indicators[™] (NCI[™]) surveys to gather information about the satisfaction, quality of life, and critical life outcomes of those they support. States use this information to track their own performance over time and to compare results across states. NCI's outcome data contributes key information to states seeking to improve services that support people with IDD to live and contribute as valued members of their communities.

What is the At-A-Glance Report?

This report uses graphics and icons to demonstrate selected NCI findings from all participating states for quick and easy reading. Does something catch your eye? Visit <u>www.nationalcoreindicators.org</u> for more info on NCI.

Cover Art:

Charlene Murphy was born in Massachusetts and spent most of her young adult life at Fernald State School.

While in her 20s, Murphy was placed at Gateway Arts as one of the original 8 Gateway artists over 40 years ago. Murphy loves to draw and paint, and primarily creates works in the fabric, paper, and folk art production studios. Murphy historically depicts men and women in the simplest form; however, her focus recently has turned to drawing and painting whimsical animals.

For more info, visit: https://www.gatewayarts.org/



Where are the statistics in this report from?

This report includes selected findings from the National Core Indicators 2018-19 Surveys. A brief description of each survey is on the following page.

Weighted NCI Averages

The data shown in this report are **weighted NCI averages**. This means that the calculations reflect the relative population sizes of participating states and their survey sample sizes. This way, a state that provides services to a larger number of people but uses a sample similar in size to other states has a greater influence on the overall NCI average. For more information, see the Methodology section of the NCI survey reports.

How are NCI reports used?

The NCI Team produces reports that inform state efforts to strengthen LTSS policy, inform quality improvement activities, evaluate programs and policies, and compare state system performance with national norms. For more information on National Core Indicators, please visit <u>www.nationalcoreindicators.org</u>.

Want to learn more about data in this report?

For detailed information on samples, weighting, methodology and administration, please see the National NCI Reports from 2018-19, available at:

https://www.nationalcoreindicators.org/resources/reports/.



In-Person Survey

This survey is completed with adults with IDD age 18 and older receiving at least one paid service (in addition to case management) from the state DD agency. The survey instrument includes a Background Information Section, which gathers data about the person from agency records, and an in-person survey.

The in-person survey is composed of two sections: Section I includes subjective questions that can only be answered by the person receiving services from the state. Section II includes objective, fact-based questions that can be answered by the person or, if needed, a proxy respondent who knows the person well.

Family Surveys

The **Adult Family Survey** is completed by families who have an adult family member (age 18 or older) with IDD living **in the family home**. The family member receives at least one paid service (in addition to case management) from the state DD agency. This survey is mailed to families.

The **Family Guardian Survey** is completed by families or guardians who have an adult family member (age 18 or older) with IDD living **outside the family home**. The family member receives at least one paid service (in addition to case management) from the state DD agency. This survey is mailed to families or guardians.

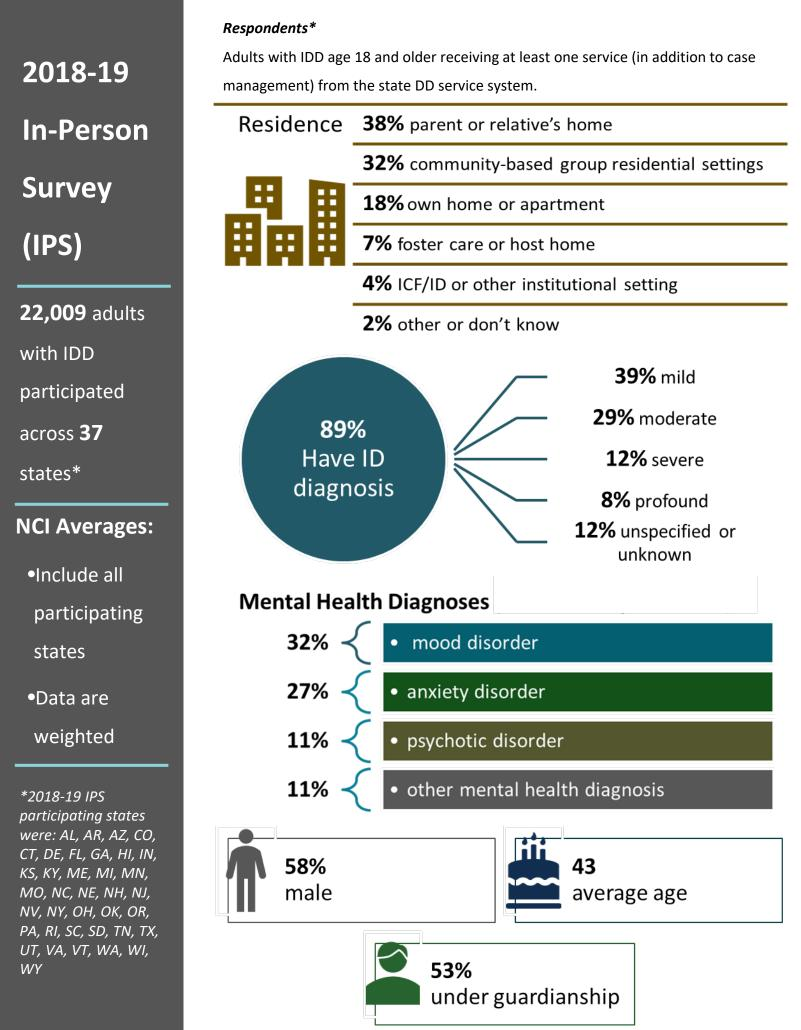
The **Child Family Survey** is completed by families who have a child with IDD living **in the family home**. The child receives at least one paid service (in addition to case management) from the state DD agency. This survey is mailed to families.

Staff Stability Report

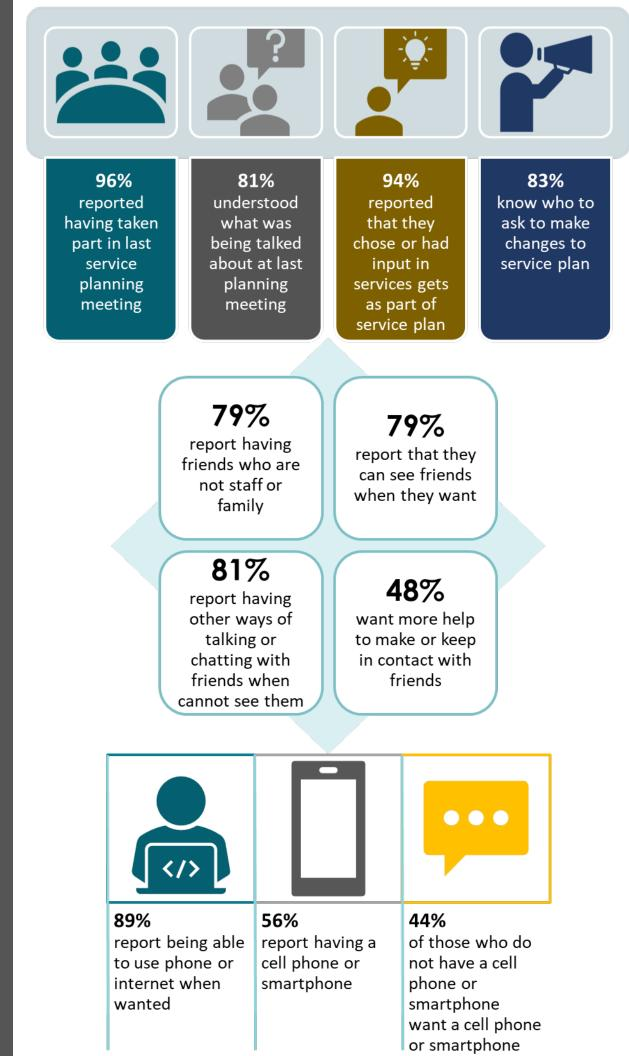
The **Staff Stability Survey** is an on-line survey of provider agencies supporting adults with ID/DD in residential, employment, day services and other in-home or community inclusion programs. The survey captures information about wages, benefits, and turnover of the direct care professional workforce, hired by agencies.

Agencies receive the survey through an email invitation (address provided by State) and agencies respond directly into ODESA.



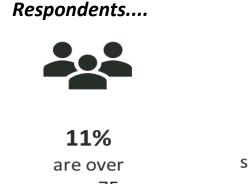


*proxy respondents were allowed for some questions



Respondents

Family members and/or guardians of adults who have I/DD and receive at least one service in addition to case management from the state DD service system. The respondent lives with the adult receiving services.

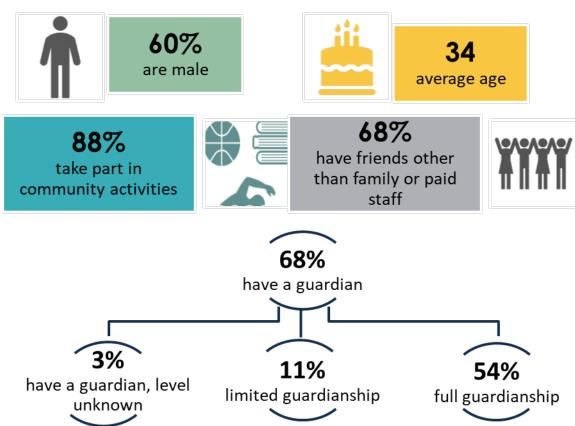






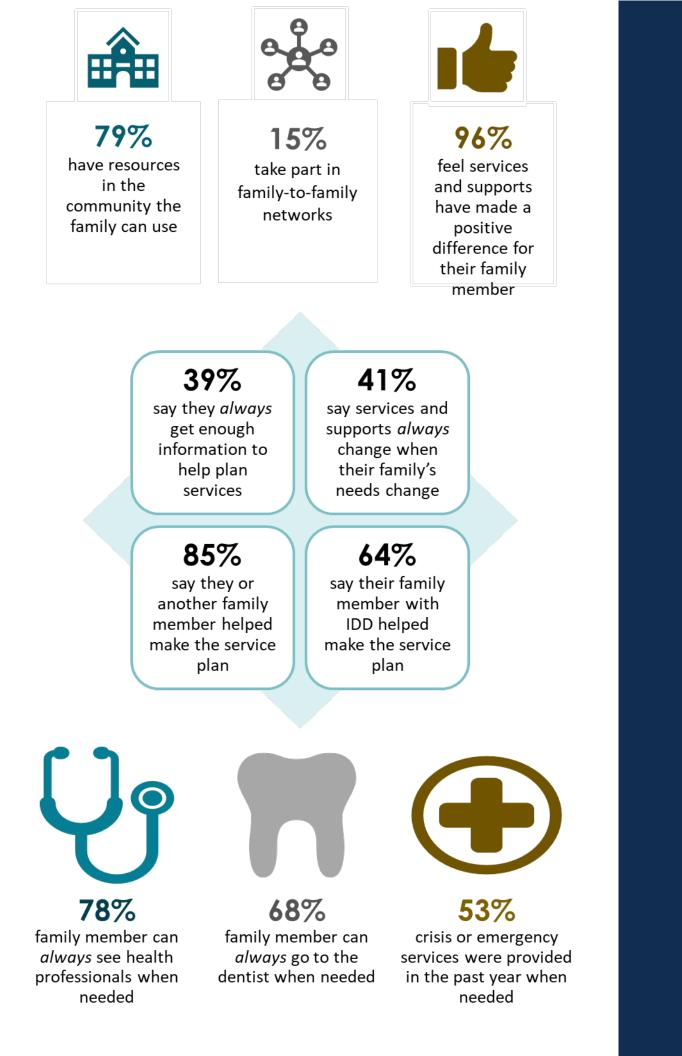
36% 33% say they or a always have family the respite age 75 member services they provide paid need support 73% 28% reported services and supports reported an annual household reduced out-of-pocket income of \$25K or less expenses related to care for their family member

Family member with IDD....



2018-19 Adult Family Survey (AFS) 4,836 families participated across 12 states* **NCI Averages:** •Include all participating states •Data are weighted

*2018-19 AFS participating states were: AZ, GA, LA MD, MN, MO, NC, OH, OK, PA, UT, VA



Respondents

Family members and/or guardians of adults who have I/DD and receive at least one service in addition to case management from the state DD service system. The respondent *does not live* with the adult receiving services.

Respondents....

*

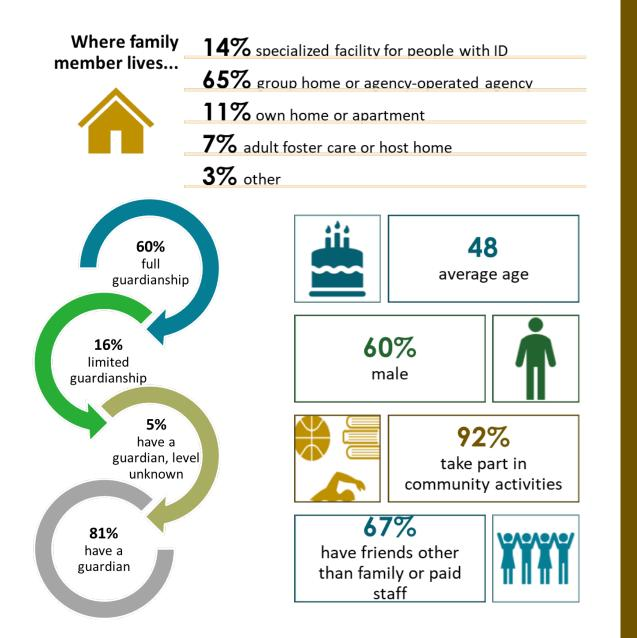
あたた

19% are age 75 or older



57% say they visited their family member with IDD 12 or more times in the past year

Family member with IDD....



2018-19 Family/ Guardian Survey (FGS) 2,709 families participated across 9 states*

NCI Averages:

•Include all

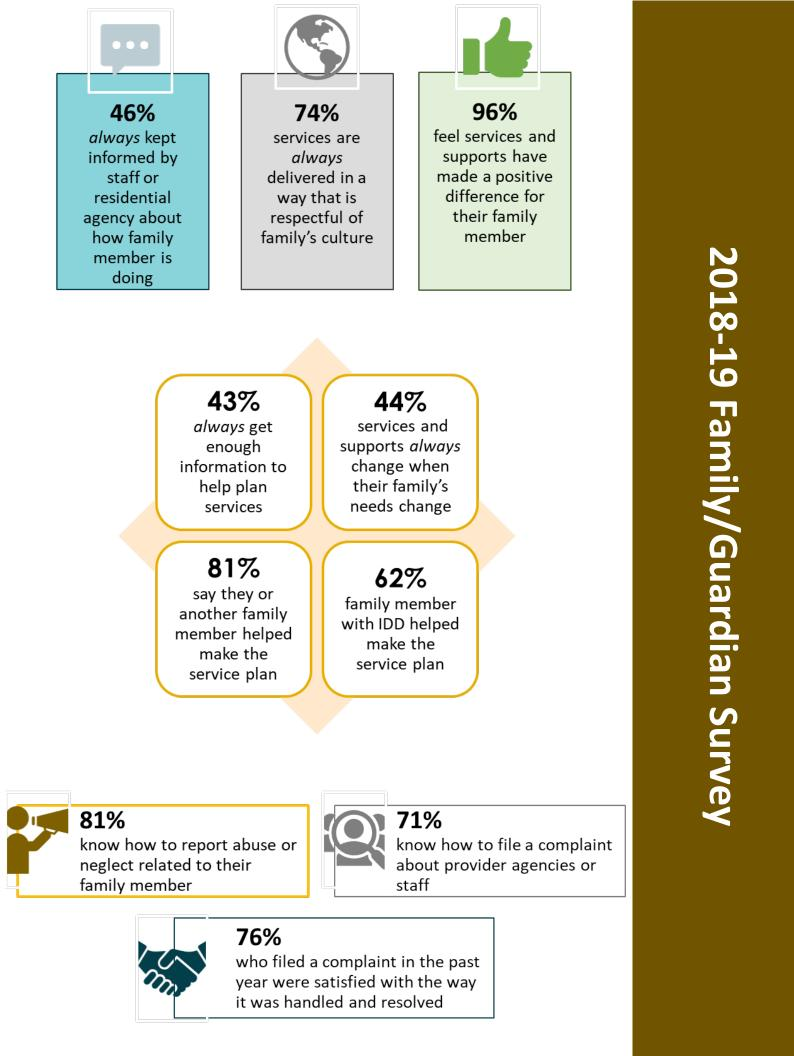
participating

states

•Data are

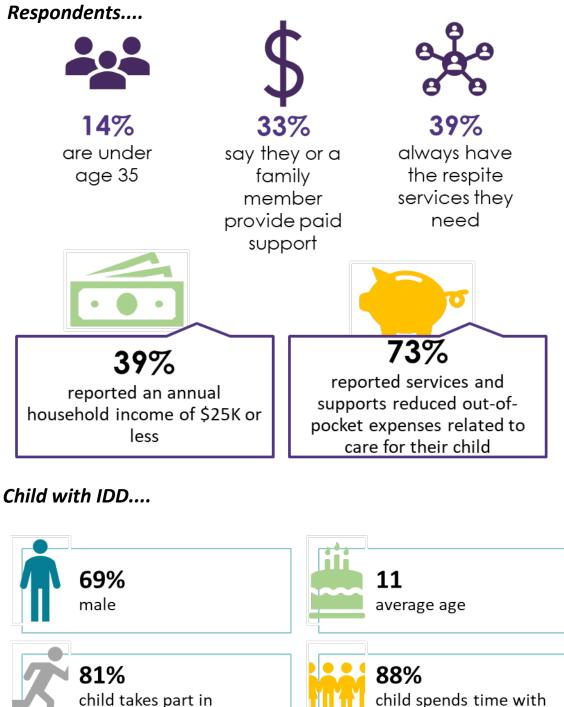
weighted

*2018-19 AFS participating states were: AZ, GA, KY, LA, MD, NC, OH, PA, VA



Respondents

Family members and/or guardians of children who have I/DD and receive at least one public service in addition to case management from the state DD agency. The respondent lives with the child receiving services.



2018-19 Child Family Survey (CFS) 14,816 families

participated

across

12 states*

NCI Averages:

Include all

participating

states

•Data are

weighted

*2018-19 CFS participating states were: AZ, CA, CO, LA, MN, MO, NC, OH, OR, SD, WA, WI

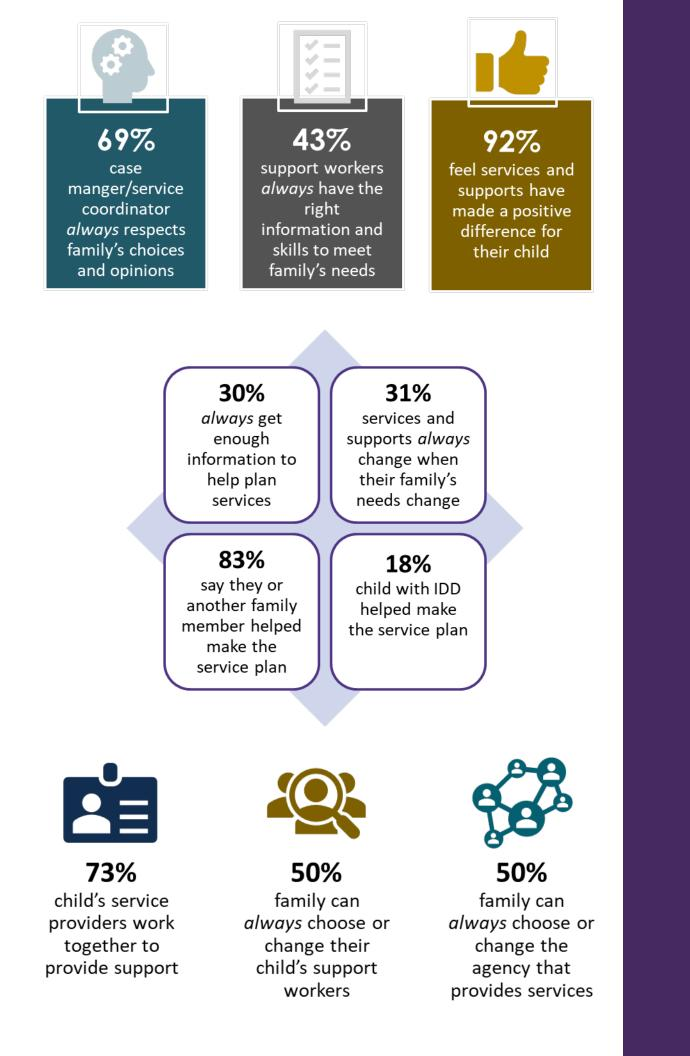
child takes part in community activities

81% have resources in the community the family can use



21% take part in family-tofamily networks

children without DD

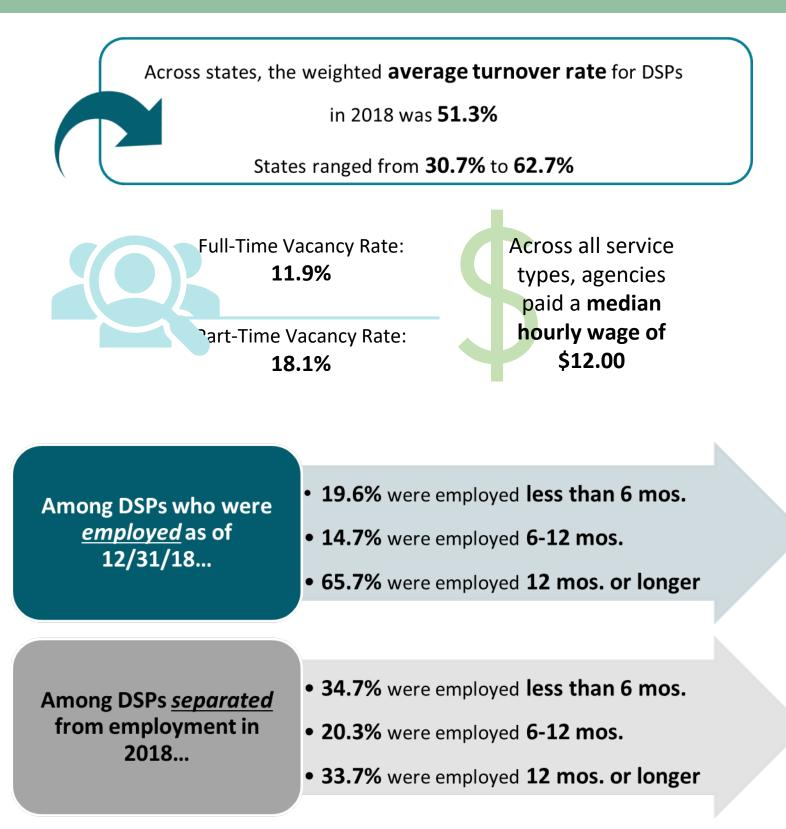


2018-19 Child Family Survey

Staff Stability Survey

A total of 4,400 providers from 26 states and the District of Columbia participated in the

2018 NCI Staff Stability Survey



For more info on the survey and methodology, see the 2018 Staff Stability Report available here:

https://www.nationalcoreindicators.org/staff-stability-survey/



NCI National Team Members

Alexandra Bonardi	Laura Vegas
HSRI Director of NCI	NASDDDS Director of NCI
<u>abonardi@hsri.org</u>	Lvegas@nasddds.org
Valerie Bradley	Dorothy Hiersteiner
vbradley@hsri.org	<u>dhiersteiner@hsri.org</u>
Stephanie Giordano	Henan Li
sgiordano@hsri.org	<u>hli@hsri.org</u>
Rachel Fink	Karen Gruber
<u>rfink@hsri.org</u>	<u>kgruber@hsri.org</u>
Eric Lam	Julie Bershadsky
<u>elam@hsri.org</u>	jbershadsky@hsri.org

For more information about NCI, visit: <u>www.nationalcoreindicators.org</u> Comments or questions, email: <u>Dhiersteiner@hsri.org</u>